





UL Approved Illuminated Anti-Vandal Pushbutton – 22mm

Specifications

Electrical Ratings	3A @ 125VAC, 65°C, 50K cycles
	3A @ 250VAC, 65°C, 50K cycles
Electrical Life	50,000 cycles typical
Mechanical Life	1,000,000 cycles typical momentary
	500,000 cycles typical latching
Contact Resistance	≤ 50mΩ initial

Actuation Force	200 ±50gF SPDT
	250 ±50gF DPDT
Actuation Travel	3.2 ± .25mm
Dielectric Strength	2,000Vrms min between contacts
Insulation Resistance	≥ 1,000MΩ min @ 500VDC
Sealing Degree	IP67
Operating Temperature	-40°C to +85°C
Storage Temperature	-40°C to +85°C

Materials

Actuator	Stainless Steel, Anodized Aluminum
LED Lens	Polycarbonate (PC)
Threaded Body	Stainless Steel, Anodized Aluminum
Terminal Support	Polybutylene Terephthalate (PBT)
Inner Switch Body	Polybutylene Terephthalate (PBT)
Contacts	Silver plated Copper Alloy
Terminals	Silver plated Copper Alloy
Hardware	One Hex Nut & One "O" Ring Supplied

Ordering Information

1. Series	DH22U	1	N	В	S	R
DH22U						
2. Number of Pol- 1 = SPDT 2 = DPDT	es					
3. Latching Optio N = Momentary						

- L = Latching
- 4. Actuator Style:
 - A = Flush actuator, non-illuminated
 - B = Flush actuator, ring illuminated
- 5. Switch Finish
 - S = Stainless Steel
 - B = Black Anodized Aluminum
- 6. First LED Color
 - Z = No LED
 - R = Red
 - Y = Yellow
 - G = Green B = Blue
 - W = White
- 7. LED Voltage

Z = No LED24 = 24V110 = 110V 6 = 6V

12 = 12V220 = 220V

OPTIONAL Socket Housing available

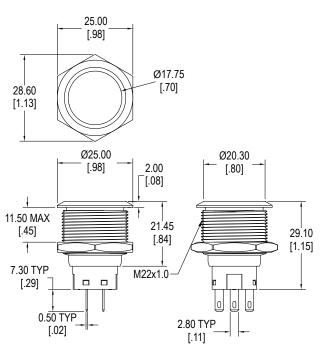
N = No internal resistor in series with the LED



UL Approved Illuminated Anti-Vandal Pushbutton — 22mm

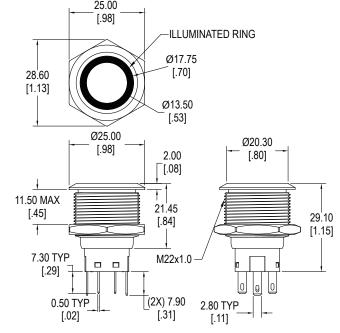
Dimensions

A Actuator



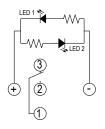
25.00 [.98]

B Actuator

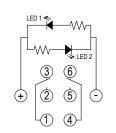


Schematics

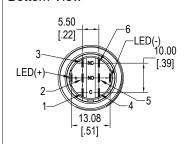
Single Pole, Double Throw



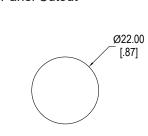
Double Pole, Double Throw



Bottom View



Panel Cutout

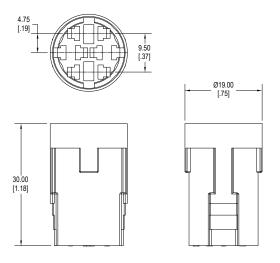


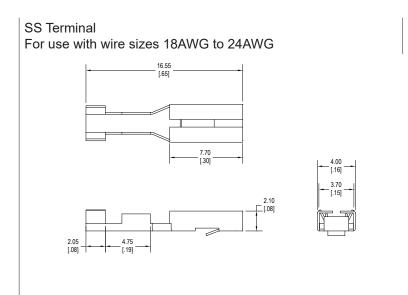


UL Approved Illuminated Anti-Vandal Pushbutton – 22mm

Optional Socket Housing

SS2002





LED Characteristics

LED Ratings		Color					
		R	Υ	G	В	W	Units
Reverse Voltage	V _R	5	5	5	5	5	V
Forward Current (peak)	I _{FS}	120	120	160	160	160	mA
Reverse Current V _R = 5V	I _R	10	10	10	10	10	μA
Power Dissipation	P _T	80	80	120	120	120	mW
Forward Voltage (typ) I _F = 20mA	V _F	2.1	2.1	3.3	3.3	3.0	V
Luminous Intensity, I _F = 20mA	LI	120	120	170	100	700	mcd



UL Approved Illuminated Anti-Vandal Pushbutton — 22mm

Custom Capabilities Contact Factory

Cable Assemblies



Shine Through Symbols



Custom Laser Etching





Custom Plastic Convex Actuators

